

Your success. Our priority.

# Long-short investing Capturing upside and limiting downside

For professional investors only

7 September 2021















Frederic Jeanmaire
Portfolio Manager

Paul Doyle
Portfolio Manager

Francis Ellison
Client Portfolio Manager

**Eleonard Buono**Distribution, Paris





Francis Ellison
Client Portfolio Manager



Market background



Outlook





Frederic Jeanmaire
Portfolio Manager



**Paul Doyle**Portfolio Manager







Threadneedle (Lux) Pan European Absolute Alpha

Approach and process

Update on the fund



#### Fund characteristics

## Differentiated by resource, approach and structure

## Absolute return advantages

- Low volatility
- Low correlation to MSCI Europe Index
- Focus on capital preservation

#### **Team resources**

- Experienced long/short specialists
- Long/Short specialists backed by global research

## Risk management

- Robust risk framework
- Daily liquidity for investors

#### **Portfolio characteristics**

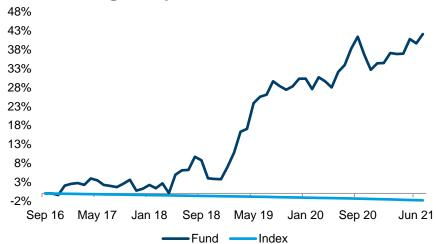
	Guidelines
Fund characteristics	<ul> <li>Pan European equity long / short diversified by market cap and sector</li> <li>Aims for a positive return over rolling 12-month periods</li> </ul>
Benchmark*	EURIBOR-3months
Volatility	6-10%
Number of stocks	80-120
Net exposure	0% to 50%
Gross exposure	80% – 180%
Long positions	0.5% - 5.0%
Short positions	0.2% – 2.0%

The fund characteristics described above are internal guidelines (rather than limits and controls). They do not form part of the fund's objective and policy and are subject to change without notice in the future. Please note that the performance target may not be attained. The characteristics are indicative targets only. \*This benchmark is shown to compare the performance of the fund.



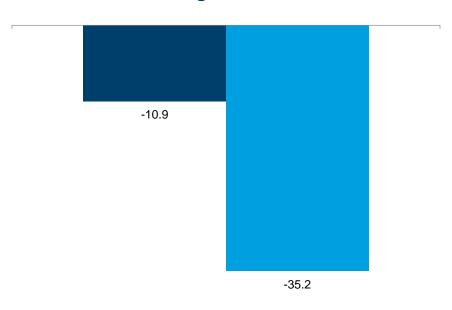
## Performance and drawdown record Capital preservation plus upside capture

#### Cumulative gross performance versus benchmark<sup>1</sup>



Calendar year gross performance (%)¹							
	2021 YTD	2020	2019	2018	2017	1 year	3 years
Threadneedle (Lux) Pan European Absolute Alpha	5.7	3.1	25.6	2.5	-0.8	6.1	10.2
Index (EURIBOR 3m)	-0.3	-0.4	-0.4	-0.3	-0.3	-0.5	-0.4
Relative return	+6.1	+3.6	+26.0	+2.8	-0.5	+6.7	+10.6

#### Max drawdown rolling<sup>2</sup>



3 years

- Threadneedle (Lux) Pan European Absolute Alpha (gross return)
- MSCI Europe

Fund returns gross of fees and management expenses for comparison with EURIBOR 3m Index. Gross performance is calculated at total fund level and annualised, using daily global close valuations. Relative return is shown on a geometric basis. Periods greater than one year are annualised. This presentation contains corrected gross performance data for the period 1 January 2017 to 31 December 2020. These inaccuracies were due to incorrect dividend postings in our performance records and have been corrected as at December 2020. This change in gross performance records is not considered material under our Error Correction Policy, however if you require a comparison of corrected returns please contact your relationship manager. The net performance record remains unaffected

2 Source: Columbia Threadneedle Investments, as at 31 July 2021. Since inception is 21 September 2016.

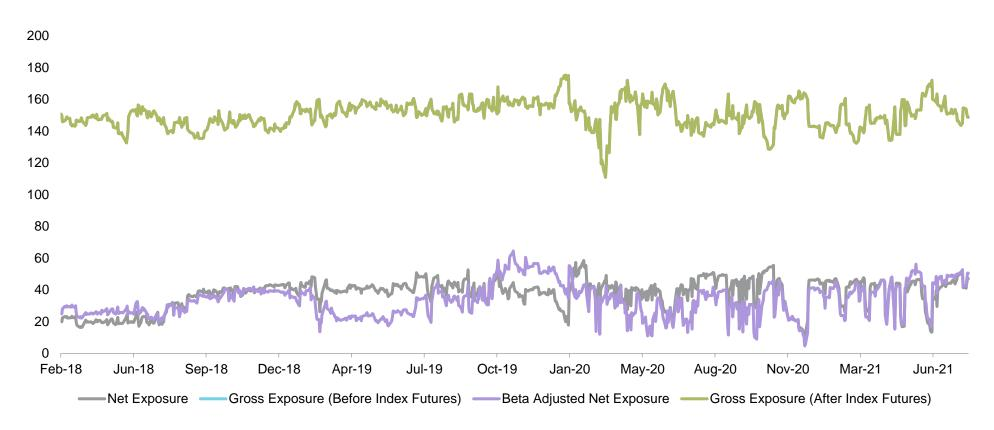
Past performance is not a guide to future returns.

<sup>1</sup> Source: Columbia Threadneedle Investments and FactSet, all data as at 31 July 2021 and in EUR.



## Threadneedle (Lux) Pan European Absolute Alpha Historic gross and net exposures

#### **Gross and net exposures**



Source: Columbia Threadneedle Investments, as at 31 July 2021.



## Threadneedle (Lux) Pan European Absolute Alpha Stock and sector positioning

Top 5 long holdings <sup>1</sup>	Fund (%)
DSM	5.3
Sika	5.2
Brenntag	5.2
UBS	5.1
Teleperformance	5.1
Top 5 short holdings²	
A Consumer Discretionary stock, name withheld	-2.2
A Materials stock, name withheld	-2.0
A Comms. Services stock, name withheld	-2.0
A Industrials stock, name withheld	-2.0
A Consumer Discretionary stock, name withheld	-2.0

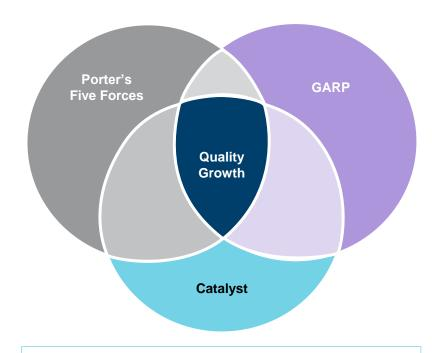
Costor monitioning	Longo	Charta	Not (0/)
Sector positioning <sup>1</sup>	Longs	Shorts	Net (%)
Financials	32.2	-2.2	30.0
Materials	18.3	-3.0	15.2
Industrials	19.9	-9.4	10.5
Consumer Discretionary	16.6	-8.7	7.9
Information Technology	11.5	-3.5	8.0
Energy	0.0	-0.9	-0.9
Utilities	0.0	-1.2	-1.2
Communication Services	0.0	-4.8	-4.8
Consumer Staples	0.0	-7.6	-7.6
Health Care	0.0	-9.8	-9.8
Total	98.5	-51.1	47.3

Source: Columbia Threadneedle Investments, as at 31 July 2021. The mention of any specific shares or bonds should not be taken as a recommendation to deal. 1 Shown on a look-through basis. 2 Shown on a non look-through basis.



## What we look for in long positions

- Research process based on Porter's Five Forces
- We buy companies with high P5F scores



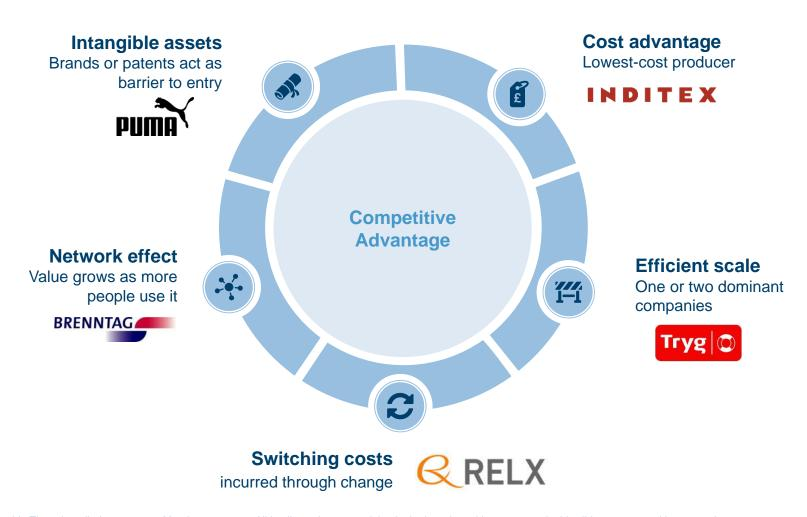
Catalysts can be product, cost-cutting, synergies

- Free cash flow yield + long term growth = annual return potential
- We buy companies with annual return potential of >10%



## Investment approach for long positions

### Economic moats: sustainable competitive advantages

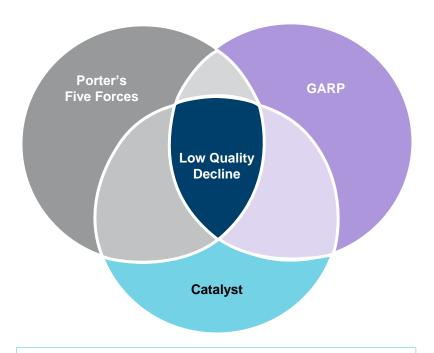


Source: Columbia Threadneedle Investments, Morningstar, 2020. All intellectual property rights in the brands and logos set out in this slide are reserved by respective owner. The mention of any specific shares or bonds should not be taken as a recommendation to deal.



## What we look for in short positions

- Research process based on Porter's Five Forces
- We short companies with low P5F scores



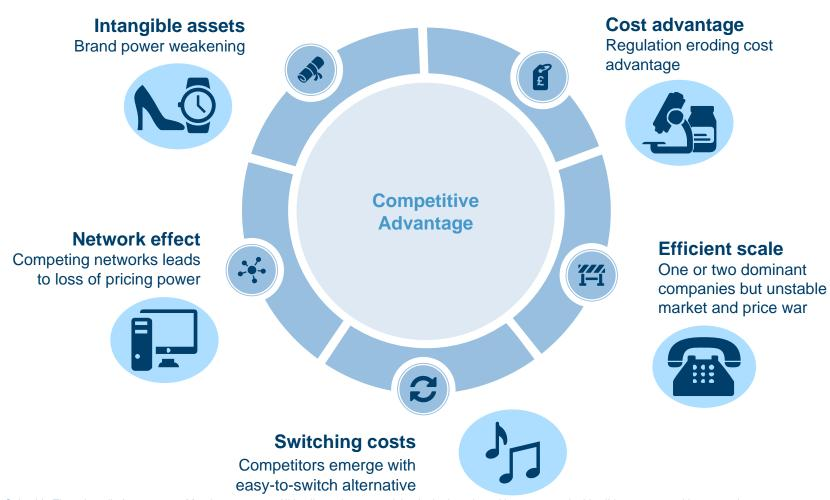
Catalysts can be sales decline, debt refinancing

- Free cash flow yield + long-term growth = annual return potential
- We short companies with low annual return potential



## Investment approach for short positions

## Economic moats: eroding competitive advantages

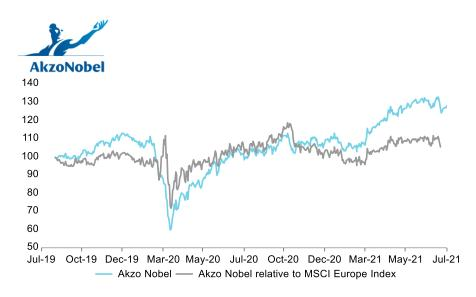


Source: Columbia Threadneedle Investments, Morningstar, 2020. All intellectual property rights in the brands and logos set out in this slide are reserved by respective owner. The mention of any specific shares or bonds should not be taken as a recommendation to deal.

#### Akzo Nobel



#### 2-year absolute and relative performance<sup>1</sup>

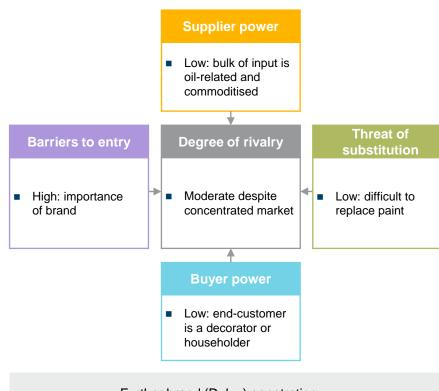


Year to December <sup>2</sup>	2021	2022e
P/E	22.1x	19.6x
EV/EBITDA	13.2x	12.2x
RoE	15%	17%

<sup>1</sup> Source: FactSet, as at 31 July 2021, in EUR.

Past performance is not a guide to future returns.

#### **Porter's Five Forces**



+ Growth Further brand (Dulux) penetration

Increase in sales supply margin for one coat paints

<sup>2</sup> Source: Bloomberg, as at 15 July 2021.

The mention of stocks is not a recommendation to deal. All intellectual property rights in the brands and logos set out in this slide are reserved by respective owners.



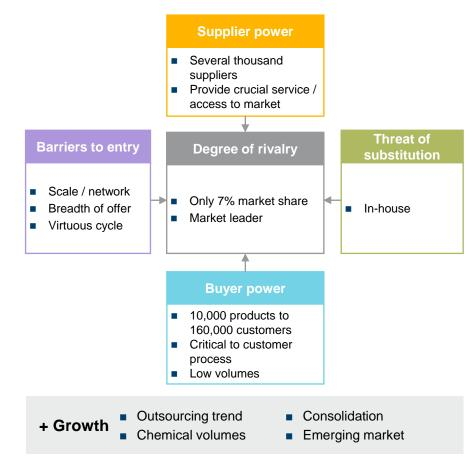
## **Brenntag**

#### 2-year absolute and relative performance<sup>1</sup>



Year to December <sup>2</sup>	2021	2022e
P/E	21.1x	19.1x
EV/EBITDA	12.1x	11.3x
RoE	16%	17%

<sup>1</sup> Source: FactSet, as at 31 July 2021, in EUR.



The mention of stocks is not a recommendation to deal. All intellectual property rights in the brands and logos set out in this slide are reserved by respective owners. Past performance is not a guide to future returns.

<sup>2</sup> Source: Bloomberg, as at 15 July 2021.

#### **ASML**



#### **Absolute performance and relative strength**

2-year performance<sup>1</sup>

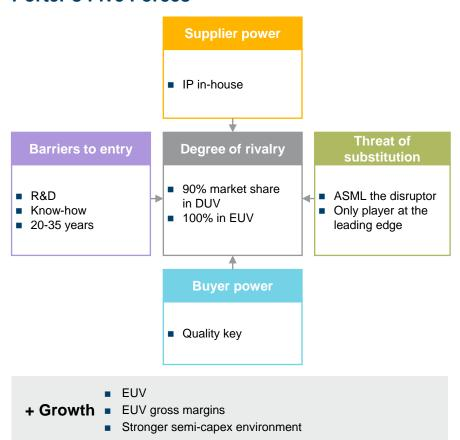
## **ASML**



Year to December <sup>2</sup>	2021	2022e
P/E	48.0x	39.6x
EV/EBITDA	38.6x	32.6x
RoE	37%	41%

<sup>1</sup> Source: FactSet, as at 31 July 2021, in EUR.

The mention of stocks is not a recommendation to deal. All intellectual property rights in the brands and logos set out in this slide are reserved by respective owners. Past performance is not a guide to future returns.



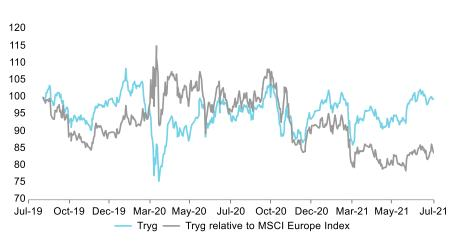
<sup>2</sup> Source: Bloomberg, as at 15 July 2021.



## Tryg

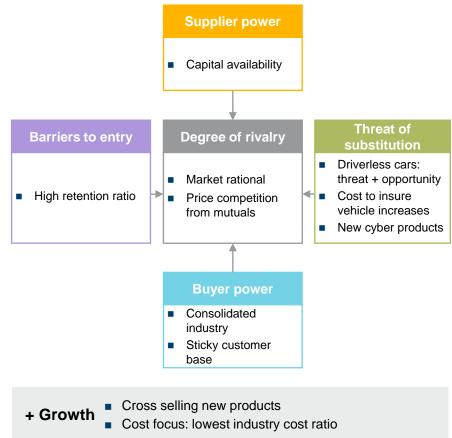
#### 2-year absolute and relative performance<sup>1</sup>

## Tryg | 🗇



Year to December <sup>2</sup>	2021	2022e
P/E	29.2x	22.3x
P/B	5.9x	5.8x
RoE	9%	9%

<sup>1</sup> Source: FactSet, as at 31 July 2021, in EUR.



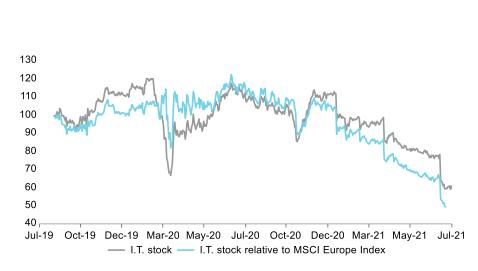
The mention of stocks is not a recommendation to deal. All intellectual property rights in the brands and logos set out in this slide are reserved by respective owners. Past performance is not a guide to future returns.

<sup>2</sup> Source: Bloomberg, as at 15 July 2021.



## Computers and information technology (Short)

#### 2-year absolute and relative performance<sup>1</sup>



Year to December <sup>2</sup>	2021	2022e
P/E	9.1x	7.1x
EV/EBITDA	5.2x	4.6x
RoE	4%	7%

<sup>1</sup> Source: FactSet, as at 31 July 2021, in EUR.

The mention of stocks is not a recommendation to deal. All intellectual property rights in the brands and logos set out in this slide are reserved by respective owners. Past performance is not a guide to future returns.



<sup>2</sup> Source: Bloomberg, as at 23 July 2021.



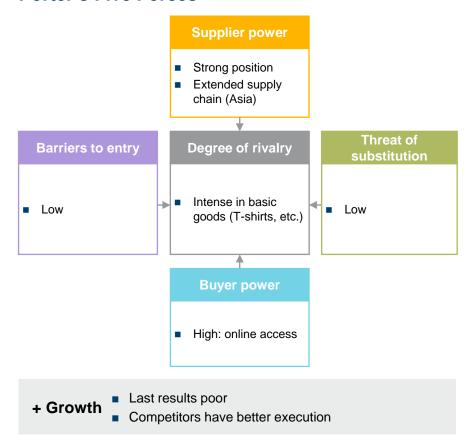
## Retail stock (short)

#### 2-year absolute and relative performance<sup>1</sup>



Year to December <sup>2</sup>	2021	2022e
P/E	31.6x	21.3x
EV/EBITDA	9.8x	8.3x
RoE	18%	25%

#### **Porter's Five Forces**



The mention of stocks is not a recommendation to deal. All intellectual property rights in the brands and logos set out in this slide are reserved by respective owners.

Past performance is not a guide to future returns.

<sup>1</sup> Source: FactSet, as at 31 July 2021, in EUR.

<sup>2</sup> Source: Bloomberg, as at 15 July 2021.



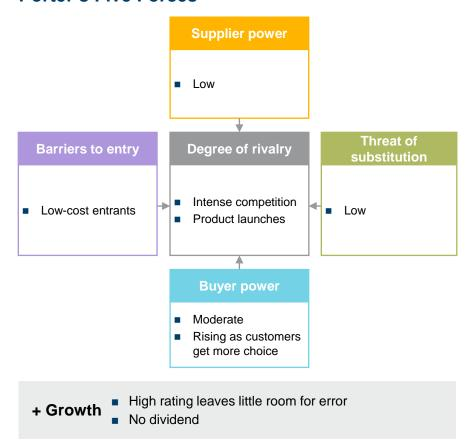
## Health Care stock (short)

#### 2-year absolute and relative performance<sup>1</sup>



Year to December <sup>2</sup>	2021	2022e
P/E	30.0x	27.1x
EV/EBITDA	22.0x	19.9x
RoE	25%	27%

#### **Porter's Five Forces**



The mention of stocks is not a recommendation to deal. All intellectual property rights in the brands and logos set out in this slide are reserved by respective owners.

Past performance is not a guide to future returns.

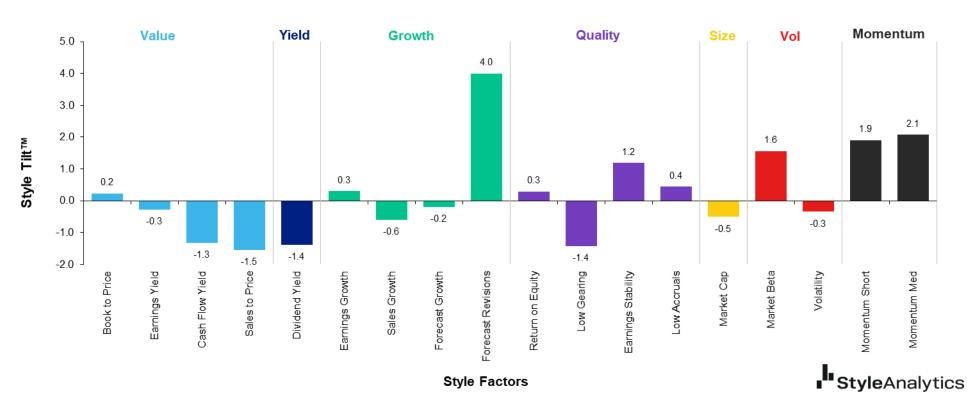
<sup>1</sup> Source: FactSet, as at 31 July 2021, in EUR.

<sup>2</sup> Source: Bloomberg, as at 15 July 2021.



## Portfolio style analysis Growth and quality bias

#### Portfolio Style Skyline™ – Threadneedle (Lux) Pan European Absolute Alpha



Source: Style Research, as at 31 July 2021. Style Skylines™ created with, embodies and/or executes proprietary software and/or data under license from Style Research Ltd. © Style Research Ltd. All Rights Reserved. Must not be redistributed by third parties. Data represents Threadneedle (Lux) Pan European Absolute Alpha against the MSCI Europe, historical range from 31 July 2011. Positive scores represent a tilt towards each style metric. Vertical axis measurement is standards deviation.

#### COLUMBIA THREADNEEDLE INVESTMENTS

## Conclusion

- Focus on capital protection
- Stable, consistent net and gross exposure
- Disciplined use of Porters Five Forces to select both longs and shorts

Where references are made to portfolio features these may be subject to change over time and subject to prevailing market conditions. Actual investment parameters will be agreed and set out in the prospectus or formal investment management agreement.



## **Carbon Footprint**

## Long book cleaner than the MSCI index

	Carbon Emissions (tons CO <sub>2</sub> e / \$m invested)
Portfolio	16.3
Benchmark	111.8

- Long book impact <15% that of MSCI index</p>
- Natural and consistent result of bias towards sustainable business models
- No specific portfolio target for carbon footprint

Coverage is expressed on an asset weighted basis. Portfolio and benchmark weights are expressed on a reweighted basis to eliminate the effect of any allocation to non-corporate issuers or cash. The values shown for Carbon Emissions, Total Carbon Emissions, and Carbon Intensity reflect an investment converting the value of the fund into US dollars. The values shown for Weighted Average Carbon Intensity are independent of the total value of capital invested. Portfolio data covers long only positions.

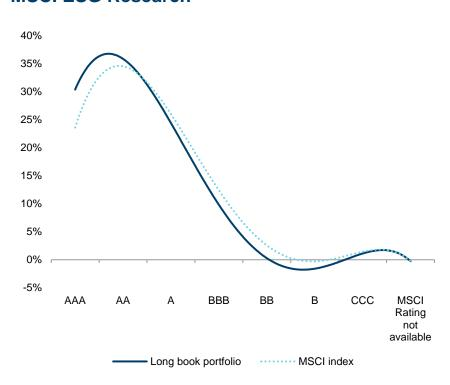
Source: Columbia Threadneedle Investments, as at 30 June 2021. MSCI ESG Research, as at 30 June 2021.



## MSCI ESG Ratings

## Long book scores better than the MSCI index

#### **MSCI ESG Research**



- Integrating ESG research gives bias towards high-rated companies
- Evident in AAA, AA and A ratings, where portfolio has a 91.7% weighting (index 84.8%)
- Natural and consistent result of our approach

Source: Columbia Threadneedle Investments, as at 30 June 2021. MSCI ESG Research, as at 30 June 2021. Portfolio and benchmark weights are expressed on a reweighted basis to eliminate the effect of any allocation to non-corporate issuers or cash. Portfolio data covers long only positions.

How did ... When are ... Where is ... Who is ... Can I ... Will there ... Should we ... How can ... Tell us ...



## Threadneedle (Lux) Pan European Absolute Alpha

## Key Risks and Objective

Investment Risk: The value of investments can fall as well as rise and investors might not get back the sum originally invested.

Currency Risk: Where investments are made in assets that are denominated in multiple currencies, changes in exchange rates may affect the value of the investments.

No Capital Guarantee: Positive returns are not guaranteed and no form of capital protection applies.

Counterparty Risk: The fund may enter into financial transactions with selected counterparties. Any financial difficulties arising at these counterparties could significantly affect the availability and the value of fund assets.

**Political and Financial Risk:** The fund invests in markets where economic and regulatory risk can be significant. These factors can affect liquidity, settlement and asset values. Any such event can have a negative effect on the value of your investment.

Valuation Risk: The fund's assets may sometimes be difficult to value objectively and the actual value may not be recognised until assets are sold.

**Short Selling Risk:** Short selling intends to make a profit from falling prices. However if the value of the underlying investment increases, the value of the short position will decrease. The potential losses are unlimited as the prices of the underlying investments can increase very significantly in a short space of time.

**Investment in Derivatives:** The Investment Policy of the fund allows it to invest materially in derivatives.

Leverage Risk: Leverage amplifies the effect that a change in the price of an investment has on the fund's value. As such, leverage can enhance returns to investors but can also increase losses, including losses in excess of the amount invested.

Volatility Risk: The fund may exhibit significant price volatility.

**Objective** – The aim of the Fund is to make a positive return for you over the longer term, notwithstanding changing market conditions. Positive returns are not guaranteed and no form of capital protection applies. At least two-thirds of the Fund's assets will be in long and short positions in companies in Europe or companies that have significant activity there, and, when appropriate, cash.

## Important information



#### For use by professional clients and/or equivalent investor types in your jurisdiction (not to be used with or passed on to retail clients)

Past performance is not a guide to future performance. The value of investments and any income is not guaranteed and can go down as well as up and may be affected by exchange rate fluctuations. This means that an investor may not get back the amount invested. Your capital is at risk. This material is for information only and does not constitute an offer or solicitation of an order to buy or sell any securities or other financial instruments, or to provide investment advice or services. The mention of any specific shares or bonds should not be taken as a recommendation to deal.

The analysis included in this document has been produced by Columbia Threadneedle Investments for its own investment management activities, may have been acted upon prior to publication and is made available here incidentally. Any opinions expressed are made as at the date of publication but are subject to change without notice and should not be seen as investment advice. Information obtained from external sources is believed to be reliable but its accuracy or completeness cannot be guaranteed.

This presentation and its contents are confidential and proprietary. The information provided in this presentation is for the sole use of those attending the presentation. It may not be reproduced in any form or passed on to any third party without the express written permission of Columbia Threadneedle Investments. This presentation is the property of Columbia Threadneedle Investments and must be returned upon request.

Threadneedle (Lux) is an investment company with variable capital (Société d'investissement à capital variable, or "SICAV") formed under the laws of the Grand Duchy of Luxembourg. The SICAV issues, redeems and exchanges shares of different classes. The management company of the SICAV is Threadneedle Management Luxembourg S.A, who is advised by Threadneedle Asset Management Ltd. and/or selected sub-advisors.

Certain sub-funds of the SICAV are registered in Austria, Belgium, Denmark, France, Finland, Germany, Hong Kong, Iceland, Ireland, Italy, Liechtenstein, Luxembourg, Macau, the Netherlands, Norway, Portugal, Singapore, Spain, Sweden, Switzerland, the UAE and the UK; however, this is subject to applicable jurisdictions and some sub-funds and/or share classes may not be available in all jurisdictions. Shares in the Funds may not be offered to the public in any other country and this document must not be issued, circulated or distributed other than in circumstances which do not constitute an offer to the public and are in accordance with applicable local legislation.

Threadneedle (Lux) is authorised in Spain by the Comisión Nacional del Mercado de Valores (CNMV) and registered with the relevant CNMV's Registered with number 177.

Het compartiment is op grond van artikel 1:107 van de Wet op het financieel toezicht opgenomen in het register dat wordt gehouden door de Autoriteit Financiële Markten. / Pursuant to article 1:107 of the Act of Financial Supervision, the subfund is included in the register that is kept by the AFM.

Please read the Prospectus before investing.

For marketing purposes.

Shares in the Funds may not be offered, sold or delivered directly or indirectly in the United States or to or for the account or benefit of any "U.S. Person", as defined in Regulation S under the 1933 Act.



## Important information (cont.)

Subscriptions to a Fund may only be made on the basis of the current Prospectus and the Key Investor Information Document, as well as the latest annual or interim reports and the applicable terms & conditions. Please refer to the 'Risk Factors' section of the Prospectus for all risks applicable to investing in any fund and specifically this Fund. Documents other than KIIDs are available in English, French, German, Italian, Spanish and Dutch (no Dutch Prospectus). KIIDs are available in local languages. The summary of investor rights is available as part of our ""Stewardship Principles and Approach"" made available on our website in English. Documents can be obtained free of charge on request by writing to the management company at 44, rue de la Vallée, L-2661 Luxembourg, Grand Duchy of Luxembourg, from International Financial Data Services (Luxembourg) S.A. at 47, avenue John F. Kennedy, L-1855 Luxembourg, Grand Duchy of Luxembourg, and /or from www.columbiathreadneedle.com and or from:

- in Austria from Erste Bank, Graben 21 A-1010 Vienna;
- in Belgium from CACEIS Belgium S.A., avenue du Port 86 C b 320, 1000 Brussels
- in France from CACEIS Bank, 1/3 Place Valhubert, 75013 Paris;
- in Germany from JP Morgan AG, Junghofstr. 14, 60311 Frankfurt;
- in Liechtenstein from Liechtensteinische Landesbank AG, Städtle 44, 9490 Vaduz Principality of Liechtenstein;
- in Sweden from Skandinaviska Enskilda Banken AB (publ), Kungsträdgårdsgatan, SE-10640 Stockholm, Sweden;
- in the UK from JPMorgan Worldwide Securities Services, 60 Victoria Embankment, London EC4Y 0JP;
- in Switzerland from our representative and Paying Agent in Switzerland, RBC Investor Services Bank S.A., Esch-sur-Alzette, Zurich branch, Bleicherweg 7, CH 8027 Zurich.

Threadneedle Management Luxembourg S.A. may decide to terminate the arrangements made for the marketing of the Fund.

In the EEA and Switzerland: Issued by Threadneedle Management Luxembourg S.A. Registered with the Registre de Commerce et des Sociétés (Luxembourg), Registered No. B 110242 44, rue de la Vallée, L-2661 Luxembourg, Grand Duchy of Luxembourg.

In the UK: Threadneedle Management Luxembourg S.A. Registered with the Registre de Commerce et des Societes (Luxembourg), Registered No. B 110242, 44, rue de la Vallée, L-2661 Luxembourg, Grand Duchy of Luxembourg. Issued by Threadneedle Asset Management Limited, registered in England and Wales, No. 573204. Registered Office: Cannon Place, 78 Cannon Street, London EC4N 6AG. Authorised and regulated in the UK by the Financial Conduct Authority.

In the Middle East: This document is distributed by Columbia Threadneedle Investments (ME) Limited, which is regulated by the Dubai Financial Services Authority (DFSA). For Distributors: This document is intended to provide distributors' with information about Group products and services and is not for further distribution. For Institutional Clients: The information in this document is not intended as financial advice and is only intended for persons with appropriate investment knowledge and who meet the regulatory criteria to be classified as a Professional Client or Market Counterparty and no other Person should act upon it.

Columbia Threadneedle Investments is the global brand name of the Columbia and Threadneedle group of companies.